Capacity of Two-Way Relay Channel*

Shengli Zhang^{1,2}, Soung Chang Liew¹, Hui Wang², and Xiaohui Lin²

¹ Department of Information Engineering, The Chinese University of Hong Kong, Hong Kong, China

² Department of Communication Engineering, Shenzhen University, Shenzhen, Chia slzhang@ie.cuhk.edu.hk, soung@ie.cuhk.edu.hk, wanghsz@szu.edu.cn

Abstract. This paper investigates the capacity of a wireless two-way relay channel in which two end nodes exchange information via a relay node. The capacity is defined in the information-theoretic sense as the maximum information exchange rate between the two end nodes. We give an upper bound of the capacity by applying the cut-set theorem. We prove that this upper bound can be approached in low SNR region using "separated" multiple access for uplinks from the end nodes to the relay in which the data from the end nodes are individually decoded at the relay; and network-coding broadcast for downlinks from the relay to the end nodes in which the relay mixes the information from end nodes before forwarding. We further prove that the capacity is approachable in high SNR region using physical-layer network coding (PNC) multiple access for uplinks, and network-coding broadcast for downlinks. From our proof and observations, we conjecture that the upper bound may be achieved with PNC in all SNR regions.

1 Introduction

The design and analysis of wireless two-way relay channel (TWRC) are attracting increasing attention. Among all the models for TWRC, of greatest interest is the simplest model of three-node TWRC with additive Gaussian noise. This paper focuses on a three-node TWRC system as depicted in Fig. 1. We investigate its maximum

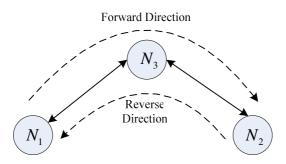


Fig. 1. Three-node two way relay channel

^{*} This work was supported by NSFC projects (Project No. 60902016, 60773203, 60602066) and by a RGC project with Number 414507.

information exchange rate, defined as the smaller of the forward-direction and reverse-direction information transfer rates.

The two-way channel without a relay was first studied by Shannon in [1]. The one-way relay channel under various relay strategies has also been widely studied (see [2] and the references therein). As a combination of the two, TWRC is currently drawing much research attention. Ref. [3] gave the achievable rate regions of TWRC when relay protocols borrowed from the one-way relay channel are applied. Under the same relay protocols, [4] derived the rate regions of the TWRC when the nodes are half-duplex and a direct link between the two ends is not available. These strategies that do not exploit network coding cannot achieve the information transfer rate at capacity. Application of network coding is not very fruitful for one-way relay channel. However, applying network coding in TWRC opens up new possibilities.

As shown in [5], broadcasting a network-coded version of the inputs at the relay node holds the promise of significant system-performance improvement. Based on this idea, practical joint network coding and channel coding designs were studied in [6, 7]. Ref. [8] proposed a "physical layer network coding" (PNC) scheme which further improves the transmission efficiency of TWRC. Other transmission schemes inspired by PNC were proposed and analyzed in [9, 10, 11] for TWRC. Besides the works To our knowledge, all the current papers on TWRC focus on the achievable rate regions or bounds under specific transmission strategies. The "ultimate" achievable maximum rate region of TWRC is still an open issue¹.

In contrast to previous work, this paper studies the capacity of TWRC as the maximum information exchange rate under all the possible transmission strategies. In particular, we give an upper bound on symmetric information exchange rate based on the cut-set theorem. We prove that this upper bound is approachable in low SNR region using "separated" multiple-access for uplinks and network-coding broadcast for downlinks. In separated multiple-access [13], the relay node extracts the "complete" information from each of the two nodes; the "separated" information is then combined using network coding [5] for downlink broadcast. In high SNR region, the upper bound is approachable by replacing separated multiple access with PNC multiple access. We conjecture that the upper bound is achievable in all SNR regions with PNC.

The paper is organized as follows. Section 2 introduces the system model studied in this paper. Section 3 gives upper bound of the system capacity. Section 4 and 5 prove the tightness of the upper bound in low SNR and high SNR regions, respectively. Section 6 concludes this paper.

2 System Model

With reference to Fig. 1, nodes N_1 and N_2 exchange information with the help of node N_3 . We assume all nodes are half-duplex, i.e., each node can not receive and transmit simultaneously. This is an assumption arising from practical considerations because it is difficult for wireless nodes to remove the strong interference of its own transmitting

¹ This paper [22] was independently prepared with the work in [21] almost at the same time. And the proof in this paper is based on LDPC codes rather than lattice codes as in [21].

signal from the received signal. We also assume that there is no direct link between nodes N_1 and N_2 . A practical example is satellite communication, wherein two end nodes on the earth can only communicate with each other via a satellite relay.

We assume that the maximum transmission power of node N_i is P_i , and receiver noise is addictive Gaussian with unit variance at all nodes. The path loss is unit constant. By low SNR region, we mean both P_1 and P_2 approach zero, and by high SNR region we mean both P_1 and P_2 approach infinity. We do not consider fading in this paper.

Notations

In this paper, *n* denotes the Gaussian noise. W_i denote the information packet of node N_i , $i \in \{1, 2, 3\}$, and $w_i[k] \in \{0, 1, \dots, q-1\}$, $k \in \{0, 1, \dots, K-1\}$ denote its *k*-th symbol. The *q*-ary information symbols are used throughout the paper.

For channel coding, Γ_1 , Γ_2 and Γ_3 denote the encoding functions of N_1 , N_2 , and N_3 respectively. The coded packets of node *i* is

$$U_i = \Gamma_i(W_i)$$
, $i \in \{1, 2, 3\}$

Within U_i , $u_i[k] \in \{0, 1, \dots, q-1\}$, $k \in \{0, 1, \dots, L_i - 1\}$ denote its k-th symbol. The coding rate of N_i is therefore K / L_i .

We assume all nodes use the same modulation scheme. X_i denote the modulated packet of N_i , and M denote the modulation mapping:

$$X_i = M(U_i) \quad i \in \{1, 2, 3\}$$

Within X_i , $x_i[k] \in \{0, 1, \dots, q-1\}$, $k \in \{0, 1, \dots, L_i - 1\}$ denote its *k*-th modulated symbol. Finally, $y_i[k]$ denote the *k*-th received baseband signal at node N_i .

The capacity of the system is defined as

$$C = \max_{s \in \{all \ possible \ schemes\}} \min\{R_{1,2}(s), R_{2,1}(s)\}$$
(1)

where $R_{2,1}(s)$ is the reliable transmission rate from N_2 to N_1 under transmission scheme *s*, and $R_{1,2}(s)$ is the transmission rate in the opposite direction during the same time under the same transmission scheme.

3 Upper Bound of the TWRC Capacity

The upper bound of the TWRC capacity defined in (1) is given in the following proposition with a cut-set proof.

Proposition 1. For the TWRC model described in the previous section, the capacity defined in (1) is upper-bounded by

$$C \le \frac{1}{2} \frac{\log_2(1 + \min(P_1, P_2)) \cdot \log_2(1 + P_3)}{\log_2(1 + \min(P_1, P_2)) + \log_2(1 + P_3)}$$
(2)

where $\frac{1}{2}\log_2(1+P_i)$ is the Shannon channel capacity for a Gaussian channel with SNR P_i .

Proof: Due to half-duplexity and the lack of a direct link between N_1 and N_2 , it is necessary to divide the transmission into two phases, one phase for N_3 's reception and the other phase for N_3 's transmission. The first phase is referred to as the uplink phase, which includes all the transmissions from node N_1 and/or N_2 to node N_3 . Note that there are at most three possible transmission scenarios: N_1 transmits to N_3 ; N_2 transmits to N_3 ; or N_1 and N_2 transmit to N_3 simultaneously. In this phase, the maximum reliable transmission rate originating from N_1 is no more than $\frac{1}{2}\log_2(1+P_1)$. This result is obtained by applying the cut-set theorem where N_1 is regarded as the source set as in [20]. Similarly, the maximum reliable transmission rate from N_2 is no more than $\frac{1}{2}\log_2(1+P_2)$. Since we are interested in the smaller of the two rates, the transmission rate in the uplink phase, which includes all the transmissions originating from N_3 . According to the Shannon channel capacity, the information transmission rates of the N_3 to N_1 and/or N_2 is no more than $\frac{1}{2}\log_2(1+P_3)$. Besides the transmission rates of the

two phases, the final exchange rate also depends on the time allocation. We use t_1 to denote the total time used in the first phase, and $1-t_1$ to denote the total time used in the second phase. Then the final information exchange rate is

$$\min\left\{\frac{t_1}{2}\log_2(1+\min(P_1,P_2)),\frac{1-t_1}{2}\log_2(1+P_3)\right\}$$
(3)

To maximize the value in (3), obviously we should determine the value of t_1 so that the two arguments in the min function are equal. Doing so yields the upper bound in (2).

4 Approaching the Upper Bound in Low SNR Region

With reference to the proof of *Proposition 1*, we must find a transmission scheme that can approach the upper bounds in both phases to prove the tightness of the upper bound in (2). Let us first consider the downlink phase.

Downlink Phase

Our scheme consists of two steps. The first step is to decide a function $W_3=f(W_1, W_2)$. After that, we could use a standard capacity approaching channel coding scheme, such as the LDPC code or the Turbo code, to encode the information $W_3=f(W_1, W_2)$ into U_3 before modulating and broadcasting it to both N_1 and N_2 with a rate approaching $\frac{1}{2}\log_2(1+P_3)$. Fig.2 shows this transmission strategy from the viewpoint of reception at N_1 .

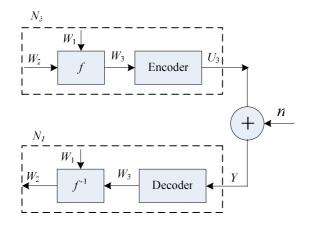


Fig. 2. Reception of downlink transmission at node N_1

Since we use a capacity approaching channel code, N_1 and N_2 can obtain W_3 with an error probability approaching zero as long as the rate of W_3 is no more than $\frac{1}{2}\log_2(1+P_3)$. The critical issue for the downlink transmission is to find a function f such that the target information W_1 and W_2 can be decoded from W_3 at both end nodes with the same rate of W_3 . The requirement can be specified as follows:

Requirement to Satisfy the Downlink Phase Upper Bound

$$H(W_2) = H(W_1) = H(W_3)$$

where W_1 and W_2 are decodable from W_3 at N_2 and N_1 respectively.

With reference to the receiving part in Fig. 2, the interpretation of this requirement is as follows. In order that the transmission rate of W_2 can achieve the upper bound, there should be no information loss during the signal processing to obtain W_2 from W_3 . In other words, the entropy of W_2 obtained at N_1 should be equal to that of W_3 . To meet this requirement, the following proposition presents the necessary and sufficient conditions that *f* must satisfy.

Proposition 2: The function f must satisfy both of the following conditions to achieve the upper bound of the downlink phase with the given downlink transmission strategy.

$$H(W_2 | W_1, W_3) = 0 \quad H(W_1 | W_2, W_3) = 0$$
(4)

$$I(W_3; W_1) = 0 \quad I(W_3; W_2) = 0 \tag{5}$$

Proof: With reference to the receiving part in Fig. 2, we have the following inequalities according to basic Information Theory rules,

$$H(W_2) = H(W_2 | W_1) \le H(W_3 | W_1) \le H(W_3)$$
(6)

The function *f* must satisfy the inequalities in (6) with equality. The satisfaction of the first inequality $H(W_2 | W_1) \le H(W_3 | W_1)$ at equality is equivalent to condition (4), as shown below:

$$H(W_{2} | W_{1}) - H(W_{3} | W_{1})$$

$$= H(W_{2} | W_{1}) - H(W_{3} | W_{1}) + H(W_{3} | W_{1}, W_{2})$$

$$= H(W_{2} | W_{1}) - I(W_{3}; W_{2} | W_{1})$$

$$= H(W_{2} | W_{1}) - H(W_{2} | W_{1}) + H(W_{2} | W_{3}, W_{1})$$

$$= H(W_{2} | W_{2}, W_{1})$$
(7)

The satisfaction of the second inequality $H(W_3 | W_1) \le H(W_3)$ at equality is equivalent condition (5):

$$H(W_{3}) - H(W_{3} | W_{1}) = I(W_{3}; W_{1})$$
(8)

When N_2 is considered, we can obtain similar results.

Condition (4) means that *f* must be reversible when W_1 or W_2 is given. Otherwise, the end nodes cannot recover their counterpart's information from W_3 and their self information. Condition (5) means that the output of *f* must be probabilistically independent of each of the two input packets alone. Otherwise, the downlink transmission in Fig. 2 is inefficient. Both conditions are needed. For example, the function $f(W_1, W_2) = W_1 + W_2$ satisfies (4) but not (5). On the other hand, $f(W_1, W_2) = W_0$, where W_0 is a random packet, satisfies (5) but not (4). Neither of these functions can achieve the upper bound of the downlink phase. For an *f* that satisfies both (4) and (5), consider the network coding operation over a finite field, $f(W_1, W_2) = W_1 \oplus W_2$, as in [12].

In summary, in the scheme of Fig. 2 in which the channel coding and signal processing of f are performed separately, the upper bound of the downlink transmission rate can be achieved with a valid f and a capacity-approaching channel code. We refer to such a downlink scheme as network-coding broadcasting. In the remainder of this paper, f denotes a valid function that can achieve the upper bound in the downlink phase.

Uplink Phase

We now consider the uplink phase. We need to find a multiple-access scheme with which we can obtain $f(W_1, W_2)$ with a rate approaching $\frac{1}{2}\log_2(1 + \min(P_1, P_2))$ in the uplink phase. In fact, the separated multiple-access scheme in [13] guarantees that N_3

can obtain both W_1 and W_2 with a rate at least approaching $\frac{1}{2}\log_2(1+\min(P_1,P_2))$ in low SNR region, from which $W_3 = f(W_1,W_2)$ can then be computed.

Proposition 3: In low SNR region, N_3 can obtain both W_1 and W_2 at a rate approaching $\frac{1}{2}\log_2(1+\min(P_1,P_2))$ with the help of the separated multiple-access scheme.

Proof: Without loss of generality, we assume that $L_1 \ge L_2$, which implies $P_1 \le P_2$. The two end nodes cooperate with each other to transmit at the same time to N_3 . Then N_3 decodes W_2 from the received superimposed packet Y_3 . Treating N_1 's information W_1 as interference, N_3 can reliably decode W_2 with a rate approaching $\frac{1}{2}\log_2(1+P_2/(P_1+1))$. After that, N_3 can decode W_1 after removing the information of W_2 from Y_3 . As a result, the reliable transmission rate of W_1 approaches $\frac{1}{2}\log_2(1+P_1)$.

If $P_2/(P_1+1) \ge P_1$, i.e., $P_2 \ge P_1 + P_1^2$, the rate of W_1 , which is smaller than that of W_2 , approaches $\frac{1}{2}\log_2(1 + \min(P_1, P_2))$. On the other hand, if $P_1 \le P_2 \le P_1 + P_1^2$, the rate of W_2 , which is smaller than that of W_1 , can be approximated by

$$\frac{1}{2}\log_{2}(1+P_{2}/(P_{1}+1))$$

$$=\frac{1}{2}\log_{2}(1+P_{1}+\frac{P_{2}-P_{1}-P_{1}^{2}}{P_{1}+1})$$

$$\geq\frac{1}{2}\log_{2}(1+P_{1}-\frac{P_{1}^{2}}{P_{1}+1})\xrightarrow{P_{1}\to0}\frac{1}{2}\log_{2}(1+P_{1})$$
(9)

Hence, Proposition 3 is proved.

Since we can obtain both W_1 and W_2 at a rate of $\frac{1}{2}\log_2(1+\min(P_1,P_2))$, we can

obtain $f(W_1, W_2)$ (e.g., the summation of W_1 and W_2 over a finite field) at the same rate. With the help of separated multiple access and network-coding broadcast, we can approach the upper bound of the TWRC' capacity in (2) in low SNR region. This result indicates that the traditional network coding, which regards network coding as an upper layer operation (i.e., W_1 and W_2 are decoded explicitly at N_3 before $f(W_1, W_2)$ is computed from W_1 and W_2 at the upper layer) is near optimal in low SNR region in TWRC. However, this is not the case in high SNR region.

5 Approaching the Upper Bound in High SNR Region

As for low SNR region, we also need to find a multiple-access scheme that allows N_3 to obtain $f(W_1, W_2)$ with a rate approaching $\frac{1}{2}\log_2(1 + \min(P_1, P_2))$ in the uplink phase to

prove the tightness of the upper bound in (2). We find that tradition separated multiple access does not work any more. In this section, we show that PNC-based multiple access can approach the upper bound.

For PNC multiple access, we use an *f* that is fixed during the whole downlink phase, as follows:

$$f(W_1, W_2) = W_1 +_a W_2 = W_1 + W_2 \mod q \tag{10}$$

where $+_a$ denotes the modulo-q addition (Modulo-q addition of two packets means symbol-wise modulo-q addition). It is easy to verify that the function in (10) satisfies the conditions (4) and (5). Thus, the downlink phase can approach the rate of $\frac{1}{2}\log_2(1+P_3)$. The following proposition shows that for the uplink phase, N_3 can

reliably obtain $W_1 +_q W_2$ with a rate approaching $\frac{1}{2}\log_2(1 + \min(P_1, P_2))$.

Proposition 4: In high SNR region, N_3 can obtain $W_1 + W_2$ at a rate approach $ing \frac{1}{2}log_2(1+min(P_1,P_2))$ with the PNC scheme depicted in Fig. 3 if the modulo-q LDPC codes can approach the Gaussian channel capacity in high SNR region.

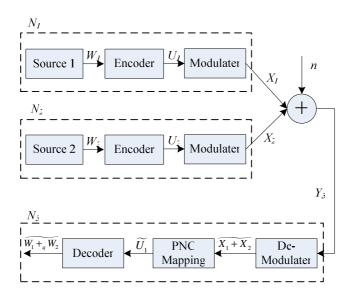


Fig. 3. Transmission and reception diagram of PNC scheme

System Description: Before the proof, let us try to understand the proposed system first. With reference to Fig. 3, let us assume $P_1 \le P_2$ without loss of generality. The transmission strategy is as follows. We first reduce the transmission power of node N_2 to P_1 so that both end nodes transmit with the same power. We use the same block channel code, which is linear with the operation of modulo-q addition, at the two end nodes. In other words, we have

$$\Gamma_{1} = \Gamma_{2} = \Gamma$$

$$U_{1} + {}_{q}U_{2} = \Gamma(W_{1}) + {}_{q}\Gamma(W_{2}) = \Gamma(W_{1} + {}_{q}W_{2})$$
(11)

Therefore, the length of U_1 equals the length of U_2 . The modulo-q LDPC code, first proposed by G. Gallager in [14], is an example of such a linear coding scheme. We also assume that the q-ary PAM modulation (QAM modulation is also valid in the PNC system) is used at both end nodes, i.e.,

$$X_{i} = M(U_{i}) = 2U_{i} - (q-1)$$
(12)

The two end nodes cooperate to transmit so that the two transmitted signals reach node N_3 in synchrony. Therefore, we can denote the *k*-th received symbol on baseband as

$$y_3[k] = x_1[k] + x_2[k] + n \tag{13}$$

After receiving Y_3 , N_3 can obtain an estimation of $X_1 + X_2$, with either hard detection or soft detection, denoted by $\widetilde{X_1 + X_2}$. Although optimal demodulation thresholds could be used to obtain $\widetilde{X_1 + X_2}$ (see [8]), we will show that using the middle value of two adjacent constellation points as the estimation threshold is good enough to prove *Proposition 4*. After that, N_3 will map $\widetilde{X_1 + X_2}$ to the estimation of $U_1 + U_2$, denoted by $\widetilde{U_1 + U_2}$ with a PNC mapping, as follows

$$\widetilde{U_1 + U_2} = (\widetilde{X_1 + X_2})/2 - 1 \mod q$$
 (14)

Due to the linearity of Γ , $U_1 + U_2$ is the codeword of $W_1 + W_2$ as shown in (11). Therefore, we can decode $U_1 + U_2$ with the decoding process corresponding to Γ to obtain an estimation of the target information, denoted by $W_1 + W_2$. Note that W_1 and W_2 are not decoded explicitly in the process to obtain $W_1 + W_2$.

A critical assumption in this proposition is that the modulo-q LDPC code can approach the Gaussian channel capacity in high SNR region. This assumption is supported by the following observations. First, [15] proved that modulo-q quantized coset (MQC) LDPC codes can achieve the Shannon capacity of any discrete memoryless channel and the simulation there showed that MQC-LDPC codes can approach the capacity of AWGN channel within a gap of 0.9 dB. Second, for modulo-q LDPC code, the shaping loss (compared to the MQC LDPC) due to the lack of quantization is at most 1.53dB as shown in [16]. Such a fixed SNR loss can be ignored in high SNR region. We now prove *Proposition 4* with the introduced PNC transmission scheme.

Proof: First consider the point-to-point transmission in Fig. 4. Suppose the transmission power of the source is also P_1 , and other assumptions are same as in our system

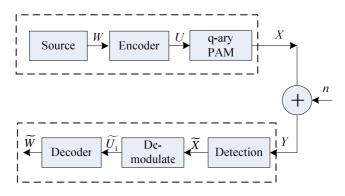


Fig. 4. Point-to-point transmission

model. As shown in [17, Ch5.2], the symbol error rate (SER) before channel decoding is

$$P_q = \Pr(u \neq \tilde{u}) = \Pr(x \neq \tilde{x}) = \frac{q-1}{q} \Pr(|n| \ge d/2)$$
(15)

where *d* is the distance between adjacent constellation points and $Pr(|n| \ge d/2)$ is the probability that the Gaussian noise will cause a symbol detection error. Since we assume that the coset modulo-*q* LDPC code with *q*-ary PAM modulation can approach the Gaussian channel capacity in high SNR region, the SER after decoding, i.e., $Pr(w \neq \tilde{w})$, will go to zero only if the information rate, determined by the LDPC code

rate, does not exceed the Gaussian channel capacity $\frac{1}{2}\log_2(1+P_1)$ in high SNR region.

We now apply the identical coset-LDPC code at N_1 and N_2 in our system of Fig. 3. Note that the coset vector in the point-to-point transmission can be achieved by the two cooperatively designed coset vectors at N_1 and N_2 . And we also set the code rate to be the same as that in the point-to-point transmission in Fig. 4. The SER of PNC scheme before decoding is

$$P_{q+} = \Pr((u_1[k] + u_2[k]) \neq (u_1[k] + u_2[k]))$$

<
$$\Pr((x_1[k] + x_2[k]) \neq (x_1[k] + x_2[k]))$$

=
$$\frac{q^2 - 1}{q^2} \Pr(|n| \ge d/2)$$
 (16)

where the last line is derived in the paragraph after this proof. As SNR and q go to infinity, we can see that P_{q+} in (16) will go to P_q . Since the same channel encoding and decoding scheme is used, the PNC SER after channel decoding will also go to zero as in the point-to-point system. Because the code rate is same as that of the point-to-point transmission, the information rate of $\widetilde{W_1 + _q W_2}$, which is equal to that of W_1 and W_2 , also approaches $\frac{1}{2}\log_2(1+P_1)$.

SER of two superimposed PAM signal

For a superposition of two synchronized q-ary PAM signals, the new constellation still looks like that of PAM, where the probability of the two end points is $1/q^2$, and the probability of all other constellation points is $1-2/q^2$. Since the two PAM signals have the same transmitting power, the distance between two adjacent constellation points of the superimposed signal is the same as that of the single PAM signal case, denoted by d. The SER of the left and right end points are

$$Pr_{1} = Pr(n < -d/2) \quad Pr_{2} = Pr(n > d/2)$$
(17)

where n is the Gaussian noise. The SER of other points is

$$\Pr_3 = \Pr(|n| > d/2) \tag{18}$$

The overall SER is

$$P = \frac{1}{q^2} \Pr_1 + \frac{1}{q^2} \Pr_2 + \frac{q^2 - 1}{q^2} \Pr_3 = \frac{q^2 - 1}{q^2} \Pr(|n| \ge d/2)$$
(19)

Finally, combining the PNC multiple access scheme and network-coding-like broadcasting scheme, the upper bound of the TWRC capacity is approachable in high SNR region.

6 Conclusion

In this paper, we have investigated the capacity of three-node TWRC, in which two end nodes exchange information via a relay node. An upper bound of the capacity has been given, and the tightness of the bound has been proved in the low SNR and high SNR regions.

We conjecture that the high SNR limitation in *Proposition 4* is not necessary for the following reasons. First, we may carefully design the constellation mappings at the two end nodes so that the superimposed signal at the relay can achieve the shaping gain. Second, with reference to the upper bound proof in the last section, we could fix SNR and increase q in (15) and (16). This has the effect of increasing the factor

 $\Pr(|n| \ge d/2)$ in (15) and (16) similarly. Meanwhile, both the factors $\frac{q-1}{q}$ and

 $\frac{q^2-1}{q^2}$ approach one. Third, simulation results in [18] suggest that by increasing q in

PNC, the achievable rate may be able to approach channel capacity.

This paper has assumed a set-up in which a direct link between the two end nodes is unavailable. We conjecture that this assumption is not necessary for the results we have obtained as long as links are half-duplex (i.e., a node cannot receive and transmit at the same time), and the capacity of the direct link between the two end nodes is no better than half of either of the relay links between the end nodes and the relay node. The PNC uplink transmission scheme in Fig. 3 can be viewed as a specific scheme for "computation over multiple access channels" first studied in [19]. For the computation over multiple-access channels, the receiving node is interested in a function of the inputs, instead of each individual input. Theoretical results on the capacities of such multiple-access channels for certain functions of inputs have been obtained in [19]. The case of the function as modulo-q addition of the inputs, such as in our PNC scheme in Fig. 3, is first addressed in our paper here.

References

- 1. Shannon, C.E.: Two-way communication channels. In: Proc. 4th Berkeley Symp. Math. Stat. and Prob., vol. 1, pp. 611–644 (1961)
- Kramer, G., Gastpar, M., Gupta, P.: Cooperative Strategies and Capacity Theorems for Relay Networks. IEEE Trans. on Inform. Theory 51(9), 3037–3063 (2005)
- Rankov, B., Wittneben, A.: Achievable rate regions for the two-way relay channel. In: Proc. IEEE Int. Symposium on Inf., Theory, Seattle (2006)
- Rankov, B., Wittneben, A.: spectral efficient protocols for half duplex fading relay channels. IEEE JSAC 25(2), 379–389 (2007)
- Wu, Y., Chou, P.A., Kung, S.Y.: Information exchange in wireless networks with network coding and physical-layer broadcast. In: Proc. 39th Annual Conf. Inform. Sci. and Systems, CISS (2005)
- 6. Hausl, C., Hagenauer, J.: Iterative Network and Channel Decoding for the Two-Way Relay Channel. In: Proc. of IEEE International Conference on Communications (2006)
- Zhang, S., Zhu, Y., Liew, S.C., Letaief, K.B.: Joint Design of Network Coding and Channel Decoding for Wireless Networks. In: Proc. WCNC 2007, Hong Kong (2007)
- Zhang, S., Liew, S., Lam, P.: Physical layer network coding. In: ACM Mobicom 2006 (2006)
- 9. Zhang, S., Liew, S., Lam, P.: Physical layer network coding, http://arxiv.org/ftp/arxiv/papers/0704/0704.2475.pdf
- 10. Cui, T., Ho, T., Kliewer, J.: Relay strategies for memoryless two way relay channels: performance analysis and optimization. Submitted to ICC 2008 (2008)
- 11. Dim, S.J., Mitran, P., Tarokh, V.: Performance bounds for bi-directional coded cooperation protocols. In: 27th, ICDCSW, June 2007, p. 83 (2007)
- 12. Li, S.-Y.R., Yeung, R.W., Cai, N.: Linear network coding. IEEE Trans. on Inform. Theory 49(2), 371–381 (2003)
- 13. Cover, T., Thomas, J.: Elements of information theory, 2nd edn. Wiley, New York (2006)
- 14. Gallager, R.G.: Low density parity check codes. MIT Press, Cambridge (1963)
- 15. Bennatan, A., Burshtein, D.: On the application of LDPC codes to arbitrary discrete memeoryless channels. Trans. Inform. Theory 50(3), 417–438 (2004)
- Forney Jr., G.D., Ungerboeck, G.: Modulation and Coding for Linear Gaussian Channels. IEEE Trans. on Inform. Theory 44, 2384–2415 (1998)
- 17. Proakis, J.G.: Digital communication, 4th edn. McGraw-Hill Press, New York (2000)
- Hao, Y., Goecket, D., Ding, Z., Towsley, D., Leung, K.K.: Achievable rates of physical layer network coding schemes on the exchange channel. Submitted to ICC 2008 (2008)
- Nazer, B., Gastpar, M.: Computation over multiple access channels. IEEE Trans. Inform. Theory 53, 3498–3516 (2007)

- 20. Wu, Y.: Network coding for multicast. Ph.D thesis, Department of EECS. MIT, Cambridge (January 2006)
- 21. Nam, W., Chung, S.Y., Lee, Y.H.: Capacity Bounds for Two-Way Relay Channels. In: IEEE International Zurich Seminar on Communications (2008)
- 22. Zhang, S., Liew, S.: The capacity of two way relay channels (2008), http://arxiv.org/abs/0804.3120